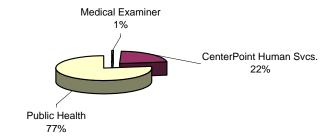
FY 2010 Total County



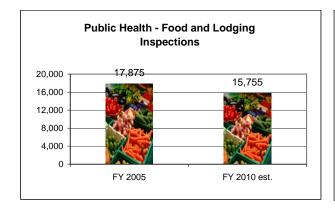
FY 2010 Health County Dollars - \$28,422,505




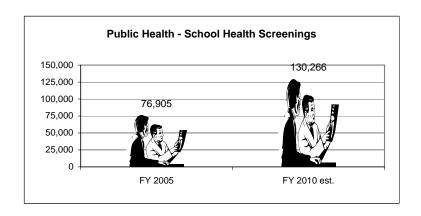
OPERATING POLICIES AND GOALS:

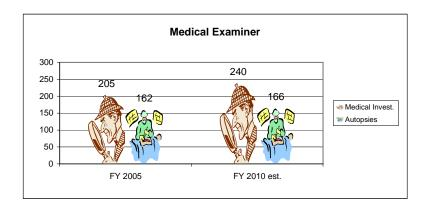
Create a community that is healthy. This will be accomplished by:

- a. Providing services for the treatment of mental illness, developmental disabilities, and alcohol and drug abuse.
- b. Supporting strategies that reduce teen pregnancy, infant mortality, HIV and other sexually transmitted diseases, substance abuse, dental disease, and other negative forces in the community.
- c. Starting and/or continuing programs with funding from the Community Health Fund, which are relevant and comprehensive of Forsyth County community health needs, as determined by the Board of Health and the Health Director.
- d. Providing nutrition counseling, dental hygiene, and speech/hearing services.
- e. Providing nutrition education and food vouchers to breast-feeding and pregnant women, as well as infants and children.
- f. Supporting strategies that will ensure sanitary food handling establishments, hotels, motels, and other institutions as specified by state law.
- g. Providing adult health services, maternal and child health services, and communicable disease services.



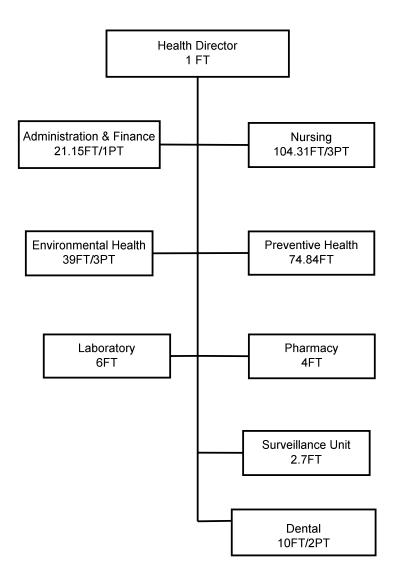






	FY 07-08 Prior Year Actual	FY 08 Curren Original			FY 09-10 Continuation Recommend	Adopted
<u>Department</u>						
Public Health Full Part	247 12	247 12	253 9	267 9	259 9	263 9
TOTAL SERVICE AREA – FT TOTAL SERVICE AREA – PT	247 12	247 12	253 9	267 9	259 9	263 9

Public Health Department



Medical Examiner - No organizational chart available.

Medical Examiner

MISSION STATEMENT

To conduct medical examinations of deaths in the County and to perform autopsies in those deaths where necessary as specified by State Law.

BUDGET HIGHLIGHTS

The current fee for medical investigations is \$100 and the fee for autopsies is \$1,000 per case.

PERFORMANCE MEASURES					
	FY 2008	FY 2009	FY 2010		
	<u>ACTUAL</u>	ESTIMATE	<u>ESTIMATE</u>		
These measures relate to the County goal: Create a community that is healthy.					
Medical Investigations	275	275	240		
Autopsies	142	140	166		

PROGRAM SUMMARY	FY 07-08 Prior Year			FY 09-10 Continuation		
	Actual	Original	Estimate	Request	Recommend	Adopted
Medical Fees	27,500	24,000	27,500	24,000	24,000	24,000
Autopsies	142,000	166,000	140,000	166,000	166,000	166,000
Total	<u>169,500</u>	<u>190,000</u>	<u>167,500</u>	<u>190,000</u>	<u>190,000</u>	<u>190,000</u>

Medical Examiner

	FY 07-08 Prior Year	FY 08 Current			FY 09-10 Continuation	
	Actual	Original	Estimate	Request	Recommend	Adopted
<u>EXPENDITURES</u>						
Operating Expenditures Professional Fees	169,500	190,000	167,500	190,000	190,000	190,000
Total Expenditures	<u>169,500</u>	<u>190,000</u>	<u>167,500</u>	<u>190,000</u>	<u>190,000</u>	<u>190,000</u>

CenterPoint Human Services

MISSION STATEMENT

To assess community needs and develop appropriate response systems; to provide community-based services of the highest quality within the limits of available resources.

BUDGET HIGHLIGHTS

CenterPoint's FY 2010 Adopted budget does not change from FY 09. Approximately \$2M in the County Services line is for the Pharmacy Services at Public Health. These funds come back to the County as revenue in Public Health from CenterPoint.

CenterPoint has requested an increase of 3.5% in Authority Services funding to restore budget cuts made within the last year. The agency has also requested that Risk Management Services be included in the County Services funding.

PERFORMANCE MEASURE	S					
		FY 2008		FY 2009		FY 2010
		ACTUAL		ESTIMATE		ESTIMATE
These measures relate to the Coun	ty goal: Create a	community that is	healthy.			
Services Provided						
# Clients served (unduplicated)						
Children/Adults		4,697/8,315		4,932/8,731		5,178/9,167
Diagnosis - Children/Adult						
Developmental Disabilities		139/248		146/260		154/273
Mental Health		3,100/5,475		3,255/5,749		3,418/6,036
Substance Abuse		857/1,523		900/1,599		945/1,679
Other (multiple diagnosis or n	ot reported)	31/55		33/58		34/61
PROGRAM SUMMARY						
	FY 07-08	FY 08	-09		FY 09-10	
	Prior Year	Current	Year		Continuation	
	Actual	Original	Estimate	Request	Recommend	Adopted
Child & Family	500,727	483,201	483,201	500,727	483,201	483,201
Adult Mental Health	1,335,271	1,288,537	1,288,537	1,335,271	1,288,537	1,288,537
Developmental Disabilities	834,544	805,335	805,335	834,544	805,335	805,335
Substance Abuse	709,363	684,535	684,535	709,363	684,535	684,535
Inpatient Services	792,817	765,069	765,069	792,817	765,069	765,069
County Services	2,009,268	2,232,029	2,144,210	2,232,029	2,232,029	2,232,029
Total	<u>6,181,990</u>	<u>6,258,706</u>	<u>6.170,887</u>	<u>6,404,751</u>	6,258,706	6,258,706

Child & Family services include outpatient, case management, day treatment, preschool enrichment, residential and inpatient programs. Selected as a pilot site for Carolina Alternatives - North Carolina's managed care Medicaid Program for children.

Adult Mental Health provides services for adults with mental illness that include outpatient care, supported living as well as the homeless outreach program.

Developmental Disabilities provides services for individuals with developmental disabilities such as babies/child-hood intervention, family affiliates, case management, & adult development daycare & vocational programs.

Substance Abuse provides the following services for people addicted to drugs & alcohol: outpatient, intensive patient, outpatient detoxification, case management, alcohol & drug traffic schools, EAP, education, prevention and residential/inpatient programs.

CenterPoint Human Services

	FY 07-08 Prior Year Actual	FY 08 Current Original		Request	FY 09-10 Continuation Recommend	Adopted
A # # 0 . :	4 470 700	4 000 077	4 000 077	4 470 700	4 000 077	4 000 077
Authority Services County Services	4,172,722 2,009,268	4,026,677 2,232,029	4,026,677 2,144,210	4,172,722 2,232,029	4,026,677 2,232,029	4,026,677 2,232,029
·	, ,	, ,				
Total Expenditures	<u>6,181,990</u>	<u>6,258,706</u>	<u>6,170,887</u>	<u>6,404,751</u>	<u>6,258,706</u>	<u>6,258,706</u>
REVENUES						
County	6,181,990	6,258,706	6,258,706	6,404,751	6,258,706	6,258,706
Other	29,033,971	31,542,984	31,684,501	31,538,456	31,538,456	31,538,456
Total Revenues	<u>35,215,961</u>	37,801,690	37,943,207	37,943,207	<u>37,797,162</u>	<u>37,797,162</u>
Stokes Services	395,820	395,820	395,820	395,820	395,820	395,820
Davie Services	234,325	234,325	234,325	234,325	234,325	234,325
Total Other County Revs.	630,145	630,145	630,145	630,145	630,145	630,145
Grand Total	<u>35,846,106</u>	<u>38,431,835</u>	<u>38,573,352</u>	<u>38,573,352</u>	<u>38,427,307</u>	<u>38,427,307</u>

Public Health

MISSION STATEMENT

To improve the health and well-being of all people in Forsyth County through community health promotion, disease prevention, and protection of the environment.

BUDGET HIGHLIGHTS

This budget reflects an expenditure increase of \$849,263. Revenues are up \$717,707 primarily due to additional revenues from the Dental Clinic, Carolina Access, WIC and Pharmacy. Consequently, there is a net increase in County dollars of \$131,556, or 1.6%.

Expenditures are up due to the annualization of pay for performance plan, employee benefits, Dental Clinic, Carolina Access, WIC and Pharmacy Inventory.

Compared to the original budget: 5FT WIC positions for FY 10, 4FT Dental Hygienist positions, & 1FT Nurse position are recommended by converting current contracts to positions; 2FT positions & 1PT to FT were added in the WIC Program during FY 09; 2FT Carolina Access Nurses; 2PT Nurse positions to 1FT; 1FT Dental Assistant for Dental Clinic; 1FT position was deleted in Prevention Health. The changes made above net out to be the addition of 16FT and deletion of 3PT.

PERFORMANCE MEASURES			,					
	FY 2008	FY 2009	FY 2010					
	<u>ACTUAL</u>	ESTIMATE	ESTIMATE					
These measures relate to the County goal: Create	These measures relate to the County goal: Create a community that is healthy.							
Reduce % of Untreated Dental Caries								
In Kindergarten Children	22.0%	22.0%	22.0%					
% of Required Food & Lodging Inspections	75.0%	82.0%	85.0%					
Reduce Wait Time on Improvement Permits	3 weeks	2 weeks	1 week					
% of WIC Program Participants That								
Initiate Breastfeeding	70.9%	71.0%	71.5%					
% of Children Served Immunized By								
23 Months of Age	82.0%	90.0%	90.0%					

PROGRAM	SUMMA	RY

	FY 07-08 Prior Year	FY 08 Current			FY 09-10 Continuation	
	Actual	Original	Estimate	Request	Recommend	Adopted
Lab Services	529,206	554,632	593,628	566,517	533,140	532,697
Environmental Health	2,803,053	3,044,034	2,721,628	3,144,543	2,966,555	2,964,093
Preventive Health Svcs.	1,428,363	1,578,577	1,560,877	1,691,708	1,648,126	1,646,757
Nursing	7,256,560	8,503,369	7,796,394	9,132,051	8,676,268	8,669,065
WIC	1,623,488	1,740,361	1,830,633	1,931,597	1,935,227	2,105,722
Pharmacy	4,372,942	4,558,638	4,424,630	4,904,192	4,689,695	4,685,802
Dental Clinic	455,673	1,144,925	938,864	1,373,625	1,370,801	1,369,663
Total	<u>18,469,285</u>	<u>21,124,536</u>	<u>19,866,654</u>	22,744,233	21,819,812	21,973,799

Lab Services provides for specialized procedures necessary to detect, control, or eliminate disease.

Environmental Health inspects Health Dept. regulated facilities in order to ensure high levels of sanitation; inspects septic tanks & water supplies, & provides vector control; enforces solid waste ordinances & manages franchise garbage system.

Preventive Health Services strives to meet the diverse & changing health needs in Forsyth County. Programs are provided to educate & encourage healthy lifestyle behaviors to prevent or delay the onset of disease, improve health, & to promote ε higher quality of life. Individuals, groups & organizations throughout the county are served to improve the health of our community.

Nursing provides adult health services, maternal/child health services, speech/hearing & communicable disease services.

WIC provides nutrition education & food vouchers to breast feeding & pregnant women, infants & children.

Pharmacy provides pharmacy services to Mental Health, Public Health & other County departments.

Dental Clinic provides dental services to Medicaid eligible adults in the community.

	FY 07-08 Prior Year	FY 0 Currer			FY 09-10 Continuation	
	Actual	Original	Estimate	Request	Recommend	Adopted
EXPENDITURES						
Personal Services Salaries & Wages	9,703,398	11,063,817	10,518,022	12,186,167	11,821,570	11,938,074
Other Employee Comp.	18,444	25,900	27,420	24,580		24,430 form allowance.
Employee Benefits	2,563,519	3,126,540	2,913,487	3,536,503		3,463,071
Board Compensation	2,560	3,000	2,600	2,700	2,700	2,700
Total Personal Services	12,287,921	14,219,257	13,461,529	15,749,950	15,277,205	15,428,275
Operating Expenditures Professional Fees	507,071	685,965	685,177	436,726	399,341	399,341
Maintanana Camina	00.050	44.070			inic Social Worke	
Maintenance Service	32,053	44,970 <i>I</i>	52,561 Equipment mainte	68,259 nance. solid wa	63,207 ste disposal, othe	63,207 r maintenance.
Rent	104,728	104,421	97,925	192,698	•	188,283
Liene O		4 400	• •		or Administration	
Utility Services	3,685	4,400	4,200	5,160		4,800 Water & sewer.
Construction Services	4,521	1,999	4,354	2,000		2,000
Other Purchased Services	526,241	730,679	607,212	664,734	655,519	655,519
Training & Conference	109,352	Ac 163,087	dvertising, printing 177,195	, telephone, ins 194,036		176,288
General Supplies	212,398	184,624	202,551	273,617		rsonal mileage. 232,290
		eneral supplies,	•	•	riptions, office sup	•
Energy	57,380	65,465	61,900	69,550		68,965 nd natural gas.
Operating Supplies	706,596	876,554	850,025	897,862		826,260
					upplies, other ope	
Inventory Purchases	3,522,827	3,618,825	3,600,000	4,000,000		3,800,000 macy inventory.
Other Operating Costs	361,326	424,290	62,025	129,641	128,571	128,571
Total Operating Exps.	6,148,178	6,905,279	6,405,125	entives, membe 6,934,283	erships & dues, ins 6,542,607	6,545,524
Capital Outlay	33,186	0	0	60,000	0	0
Total Expenditures	<u>18,469,285</u>	<u>21,124,536</u>	<u>19,866,654</u>	22,744,233	21,819,812	<u>21,973,799</u>
Cost-Sharing Expenses Contra-Expenses	805,214 (79,798)	747,724 (70,000)	701,005 (46,587)	706,152 (87,123)		699,935 (87,123)
REVENUES	11,300,749	12,608,486	12,128,599	13,452,690	13,172,206	13.326,193
Positions:FT/PT	247/12	247/12	253/9	267/9	259/9	263/9